



Dr.GRIP 401 OHD LIGHT

4colours Ball Point Pen + Mechanical Pencil

Available Colours: (0.5mm)

(BLACK / RED / BLUE / GREEN)

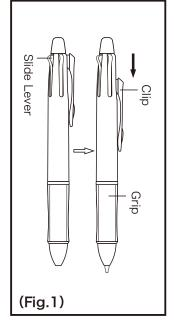
How to use

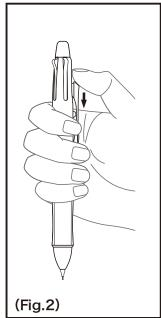
Mechanical Pencil

- (1) Slide the clip and the writing unit for the mechanical pencil comes out, and is set in place.(Fig.1)
- (2) Press the top of the clip to make the lead come out. (Fig.2)
- (3) To retract the lead, press the lead back into the writing unit while holding the top of the clip completely down.
- (4) To retract the writing unit, slide other lever.
- (5) Take the cap off to get the eraser.
- % For replacement eraser, please use PILOT HERFNS-10.

Ball Point Pen

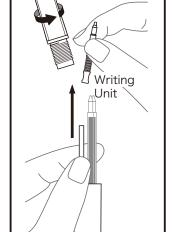
- (1) Slide the lever of the colour you wish to use and the writing tip comes out, and is set in place.
- (2) To retract the writing tip, slide other lever.





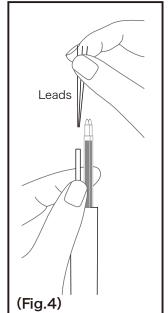
How to refill a mechanical pencil with new leads

- (1) Screw the barrel off.
- (2) Hold the pen upwards and pull out the writing unit. (Fig.3)
- (3) Insert leads up to three in total. (Fig.4)
- * Putting four or more leads may cause the guide pipe to clog.
- (4) Firmly place the removed writing unit back in its original position.
- (5) Reassemble the pen by firmly screwing the barrel.
- * Please use PILOT leads (0.5mm).



(Fig.3)

Barrel



Replacing a used ball point pen refill with new one

- (1) Screw the barrel off.
- (2) Pull the empty refill out.
- (3) Insert a new refill completely into the refill holder.
- (4) Reassemble the pen by firmly screwing the barrel.
- Please use PILOT ball pen refill "BVRF-8 (Acro-ink)" for Dr. GRIP4+1, "BKRF-6F" for 4+1 LIGHT.

Remarks

- Do not use except for writing.
- Handle with care, as the point is sharp.
- Do not swallow the parts such as cap, eraser and mouth piece.
- Keep away from children.
- ■To prevent ink leakage, never write with the pen point upwards.
- Avoid severe impact or violent shaking, as ink may leak.
- Always retract the writing tips after use.
- ●The stains on the clothes may not wash off because of permanent type of ink.
- Do not store in places exposed to direct sunshine or high temperatures.